





### **RESIDENCE SQFT**

520 SQFT

### **FINISH SCHEME**

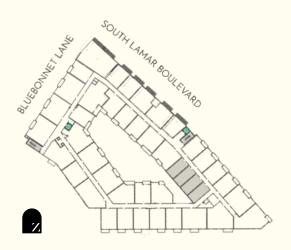
A B C

### **LEVEL**

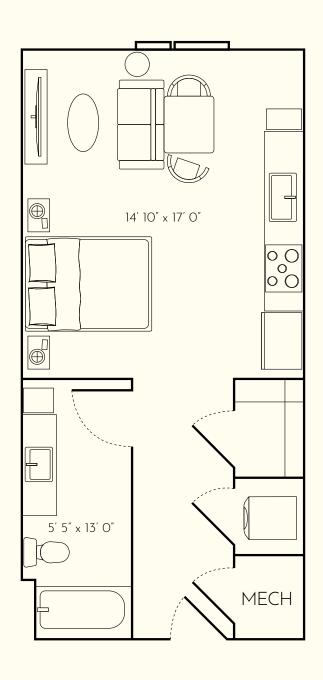
1 2 3 4 5

	٠		-	
n	1	т	c	•

230	341
232	343
234	437
236	439
337	441
339	443



# STUDIO





# ANSI





### **RESIDENCE SQFT**

519 SQFT

### **FINISH SCHEME**

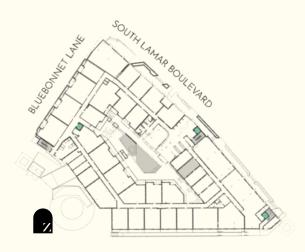
A B C

### **LEVEL**

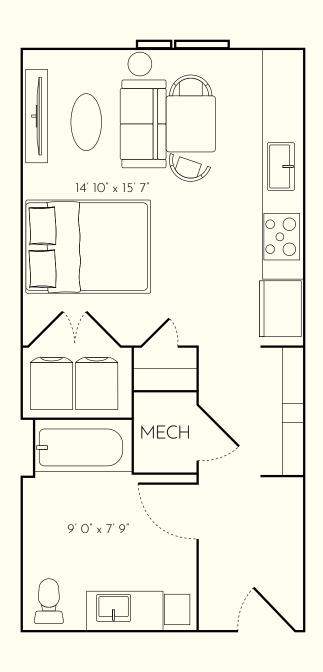
1 2 3 4 5

### Unit:

131



# STUDIO









### **RESIDENCE SQFT**

529 SQFT

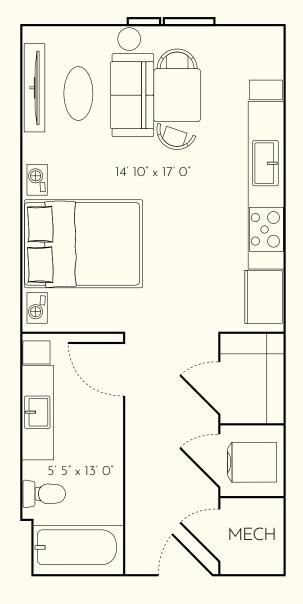
### **FINISH SCHEME**

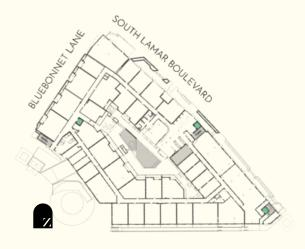
A B C

### **LEVEL**

1 2 3 4 5

**Unit:** 132











### **RESIDENCE SQFT**

520 SQFT

### **FINISH SCHEME**

A B C

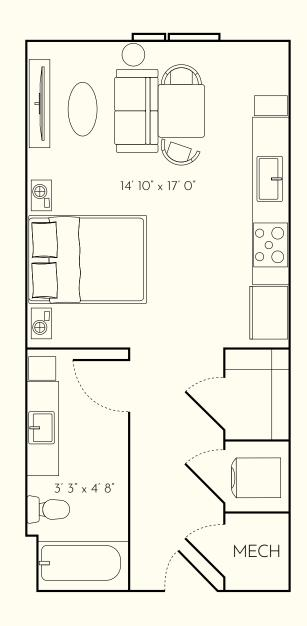
### **LEVEL**

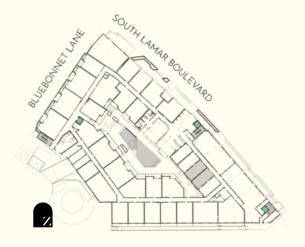
1 2 3 4 5

### Units:

129

130











### **RESIDENCE SQFT**

520 SQFT

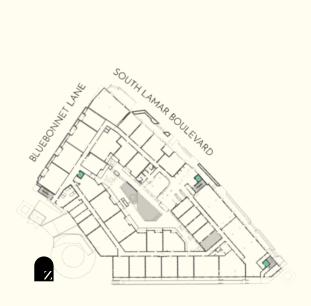
### **FINISH SCHEME**

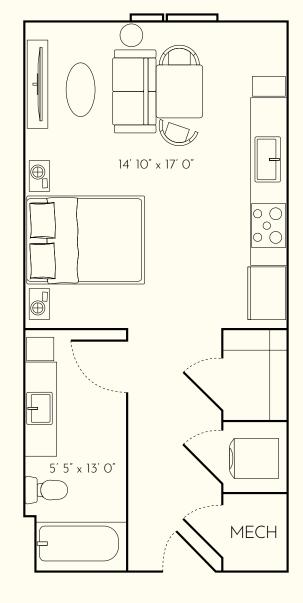
A B C

**LEVEL** 

1 2 3 4 5













### **RESIDENCE SQFT**

600 SQFT

### **EXTERIOR SQFT**

2 SQFT

### **FINISH SCHEME**

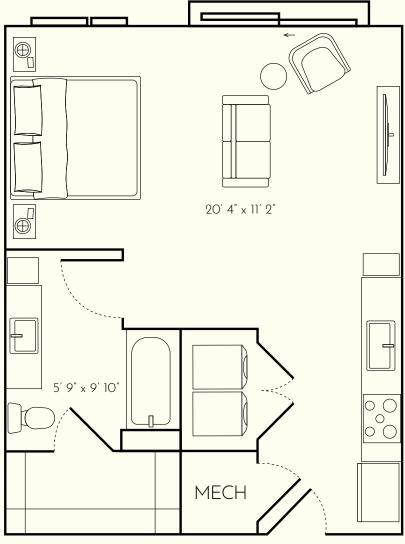
A B C

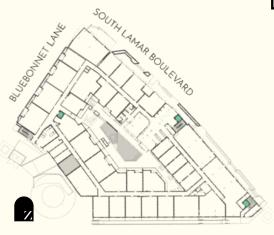
### **LEVEL**

1 2 3 4 5

Unit:

115











### **RESIDENCE SQFT**

677 SQFT

### **EXTERIOR SQFT**

42 SQFT

### **FINISH SCHEME**



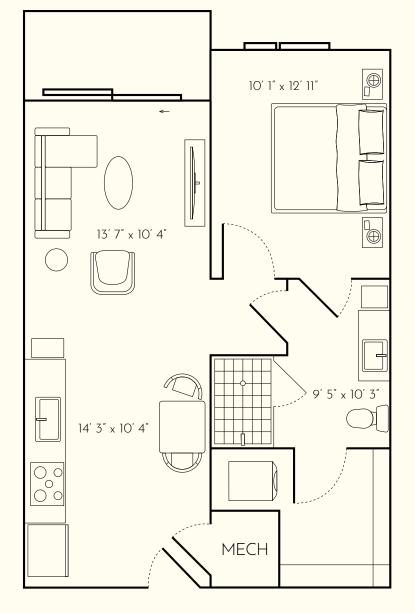
### **LEVEL**

1 2 3 4 5

### Units:

205

312 412 514











## RESIDENCE SQFT

677 SQFT

### **EXTERIOR SQFT**

59 SQFT

### **FINISH SCHEME**

A B C

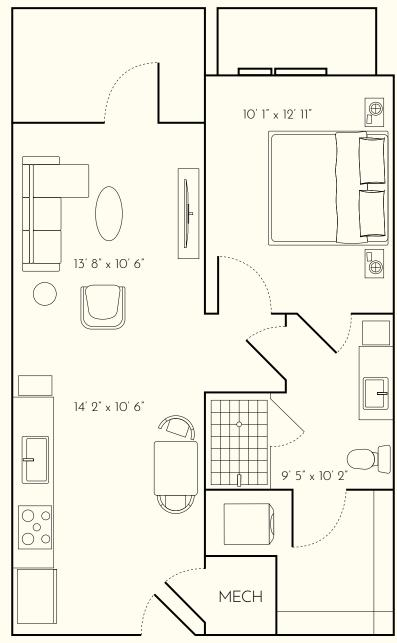
### **LEVEL**

1 2 3 4 5

**Unit:** 107

# SOLITA LAMAR BOLLEGARD

# ONE BED









### **RESIDENCE SQFT**

741 SQFT

### **EXTERIOR SQFT**

49 SQFT

### **FINISH SCHEME**

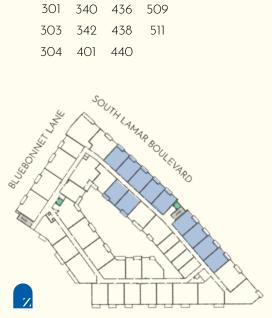
A B C

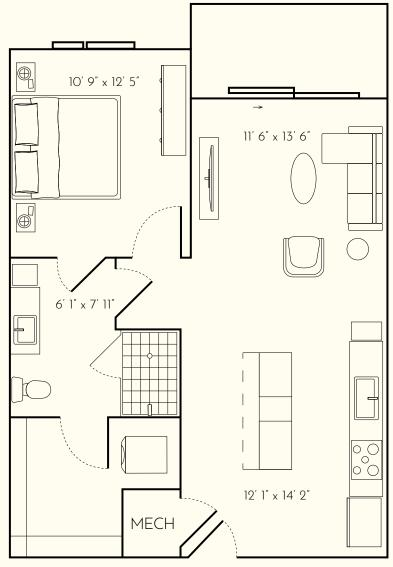
### **LEVEL**

1 2 3 4 5

### Units:

202	305	403	442
203	306	404	503
229	307	405	505
231	309	406	506
233	336	407	507
235	338	409	508
301	340	436	509
303	342	438	511
704	401	1.10	







# ANSI





### **RESIDENCE SQFT**

739 SQFT

### **EXTERIOR SQFT**

88 SQFT

### **FINISH SCHEME**

A B C



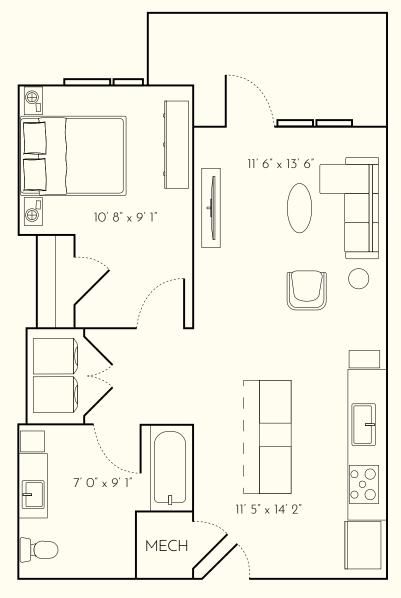
### **LEVEL**



1 2 3 4 5

Unit: 102

# ONE BED











### **RESIDENCE SQFT**

725 SQFT

### **EXTERIOR SQFT**

51 SQFT

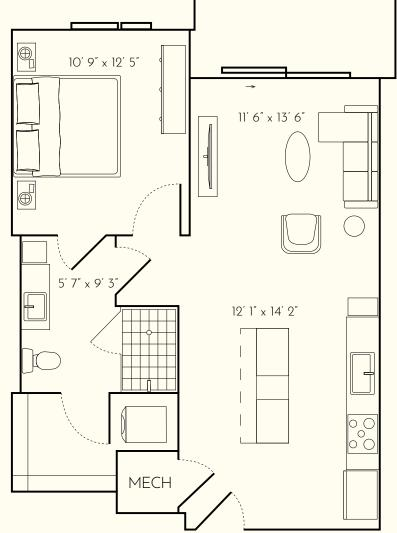
### **FINISH SCHEME**

A B C

### **LEVEL**

1 2 3 4 5

### Units:











### **RESIDENCE SQFT**

739 SQFT

### **EXTERIOR SQFT**

47 SQFT

### **FINISH SCHEME**

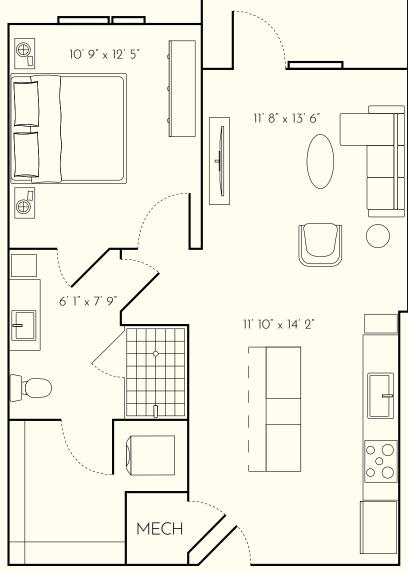
A B C

### **LEVEL**

1 2 3 4 5

### Units:

220 327 427











**RESIDENCE SQFT** 

729 SQFT

**EXTERIOR SQFT** 

133 SQFT

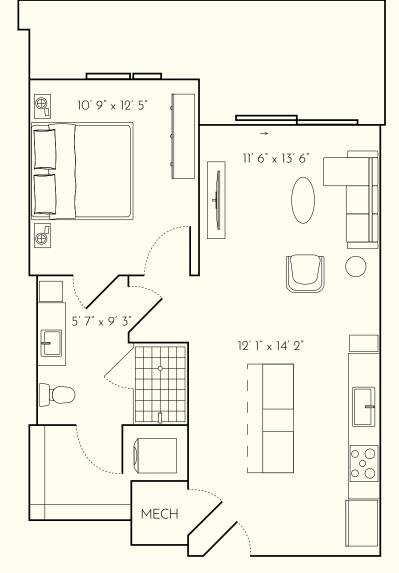
**FINISH SCHEME** 

A B C

**LEVEL** 

1 2 3 4 5

Unit: 110











**RESIDENCE SQFT** 

739 SQFT

**EXTERIOR SQFT** 

105 SQFT

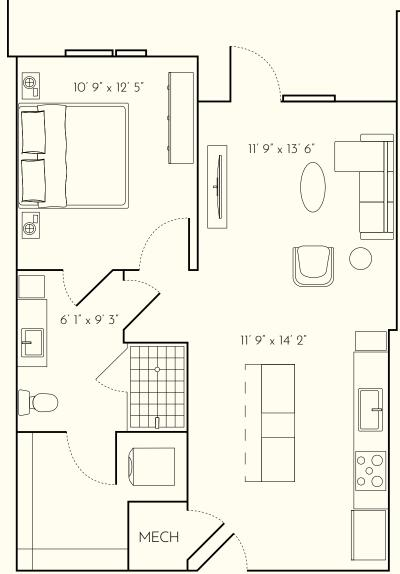
**FINISH SCHEME** 

A B C

**LEVEL** 

1 2 3 4 5

**Unit:** 121











### **RESIDENCE SQFT**

765 SQFT

### **EXTERIOR SQFT**

48 SQFT

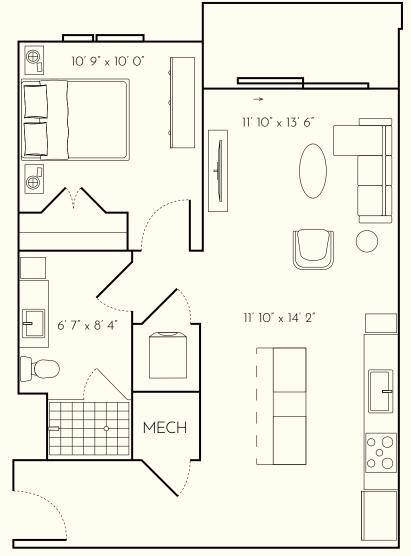
### **FINISH SCHEME**

A B C

**LEVEL** 

1 2 3 4 5

Unit: 501











### **RESIDENCE SQFT**

776 SQFT

### **EXTERIOR SQFT**

43 SQFT

### **FINISH SCHEME**

A B C

**LEVEL** 

1 2 3 4 5

Units:

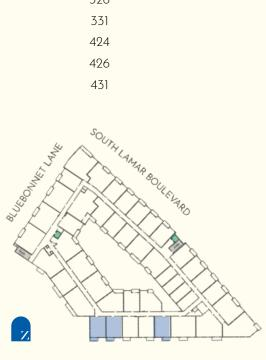
217

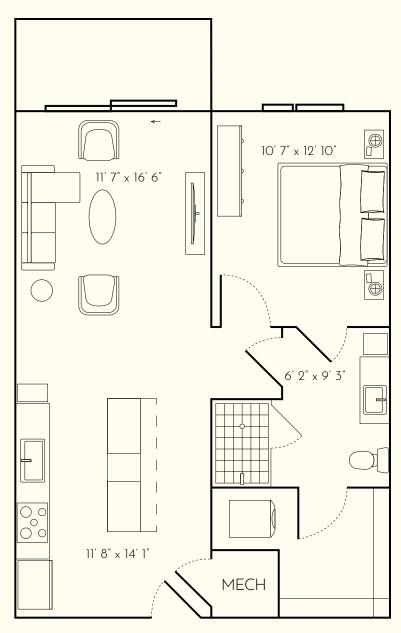
219

224

324

326











**RESIDENCE SQFT** 

766 SQFT

**EXTERIOR SQFT** 

43 SQFT

**FINISH SCHEME** 

A B C

**LEVEL** 

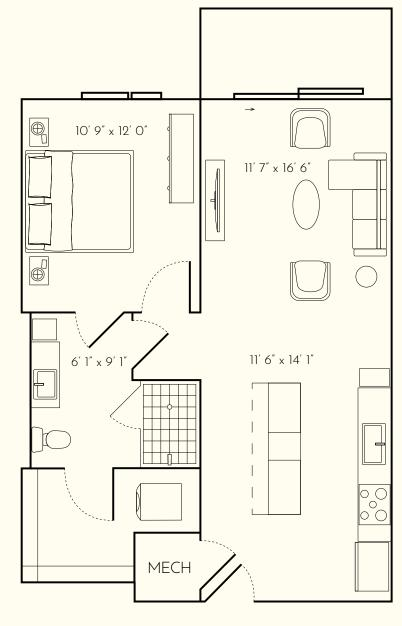
1 2 3 4 5

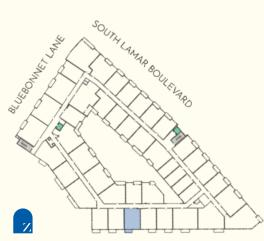
Units:

221

328

428











**RESIDENCE SQFT** 

768 SQFT

**EXTERIOR SQFT** 

43 SQFT

**FINISH SCHEME** 

A B C

**LEVEL** 

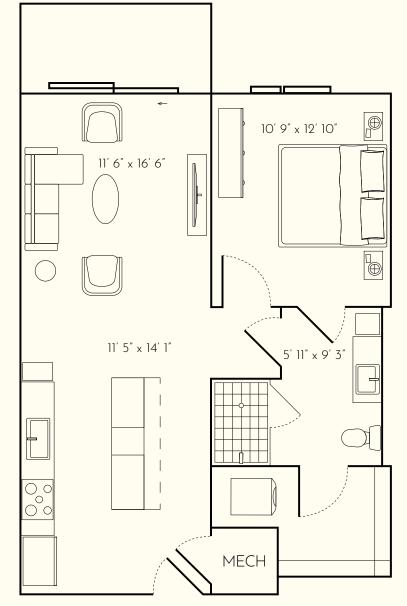
1 2 3 4 5

Units:

223

430

330











### **RESIDENCE SQFT**

776 SQFT

### **EXTERIOR SQFT**

105 SQFT

### **FINISH SCHEME**





**LEVEL** 



1 2 3 4 5

### Units:

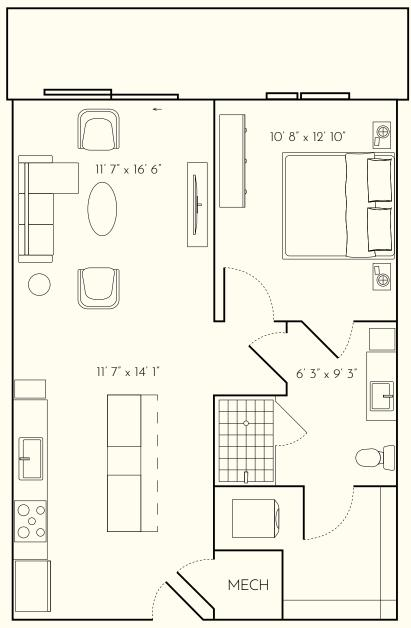
118

120

125

# SULEDWELLANE

# ONE BED









**RESIDENCE SQFT** 

766 SQFT

**EXTERIOR SQFT** 

105 SQFT

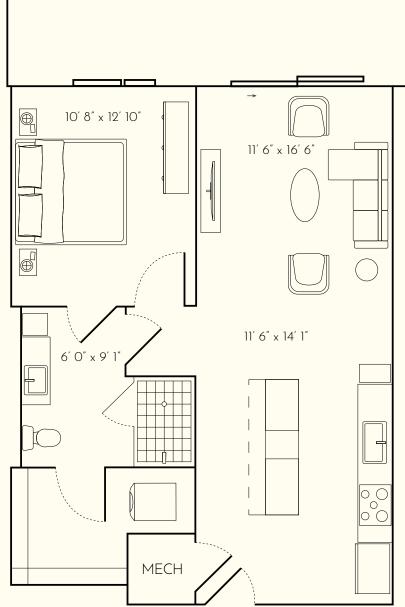
**FINISH SCHEME** 

A B C

**LEVEL** 

1 2 3 4 5

**Unit**: 122











**RESIDENCE SQFT** 

768 SQFT

**EXTERIOR SQFT** 

105 SQFT

**FINISH SCHEME** 

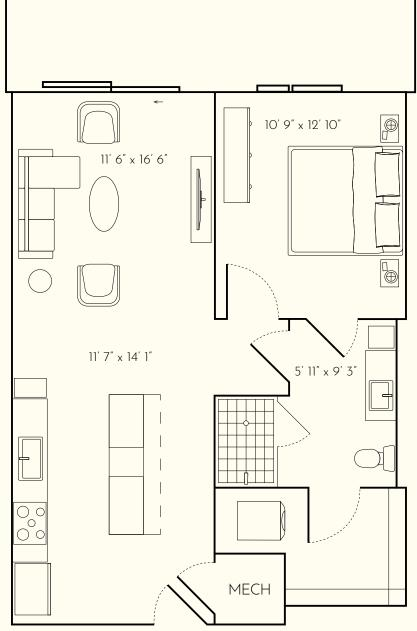
A B C

**LEVEL** 

1 2 3 4 5

Unit:

124











### RESIDENCE SQFT

849 SQFT

### **EXTERIOR SQFT**

40 SQFT

### **FINISH SCHEME**

A B C

### **LEVEL**

1 2 3 4 5

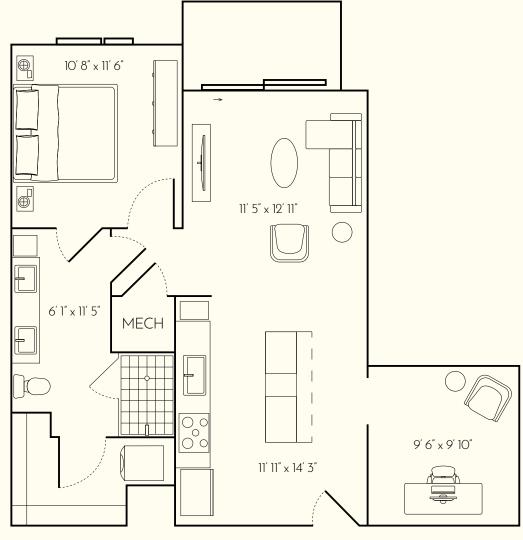
### Units:

204

308

408

510











### RESIDENCE SQFT

849 SQFT

### **EXTERIOR SQFT**

51 SQFT

### **FINISH SCHEME**

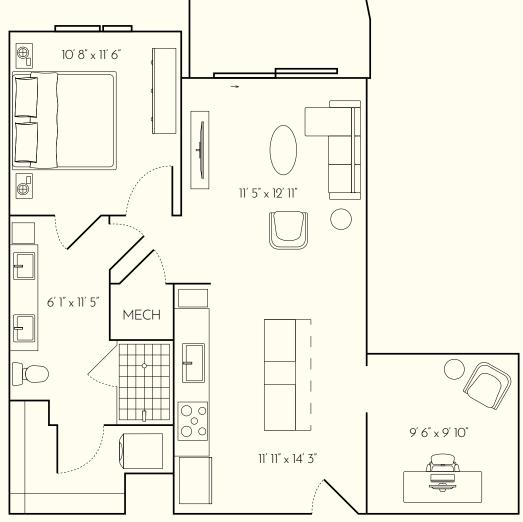
A B C



### **LEVEL**



### Unit: 104











### **RESIDENCE SQFT**

870 SQFT

### **EXTERIOR SQFT**

80 SQFT

### **FINISH SCHEME**

A B C

### **LEVEL**

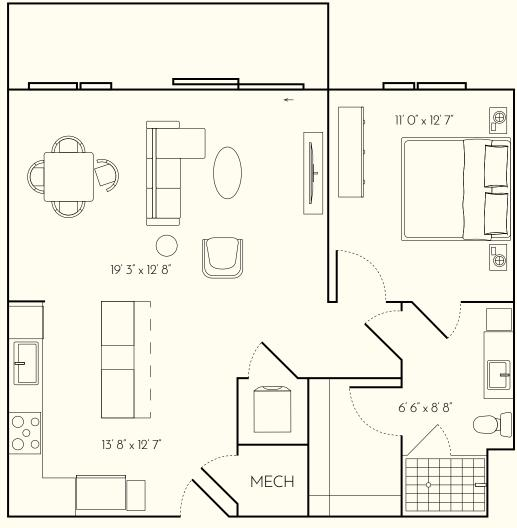
1 2 3 4 5

### Units:

214

321

421











### **RESIDENCE SQFT**

877 SQFT

### **EXTERIOR SQFT**

54 SQFT

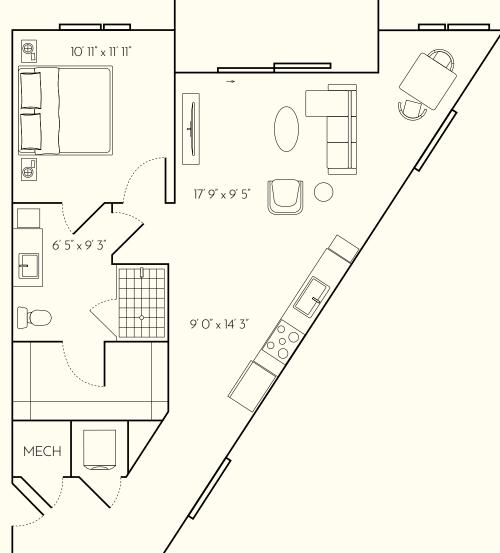
### **FINISH SCHEME**

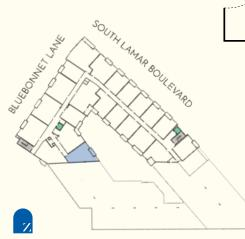
A B C

**LEVEL** 

1 2 3 4 5

**Unit:** 522











### **RESIDENCE SQFT**

897 SQFT

### **EXTERIOR SQFT**

31 SQFT

### **FINISH SCHEME**

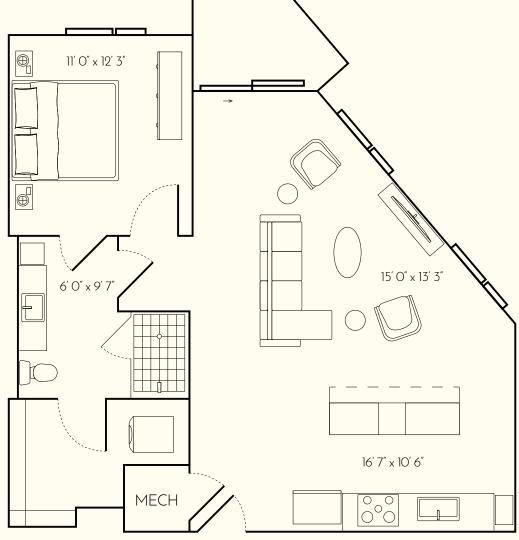
A B C

### **LEVEL**

1 2 3 4 5

### Units:

222329429











### **RESIDENCE SQFT**

897 SQFT

### **EXTERIOR SQFT**

113 SQFT

### **FINISH SCHEME**

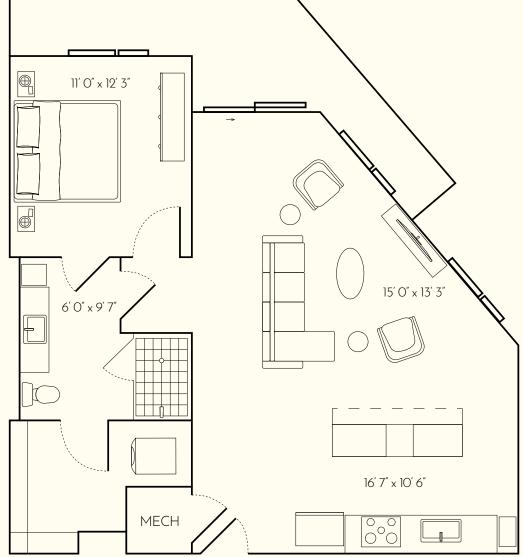
A B C



### **LEVEL**

1 2 3 4 5

Unit: 123











### **RESIDENCE SQFT**

899 SQFT

### **EXTERIOR SQFT**

72 SQFT

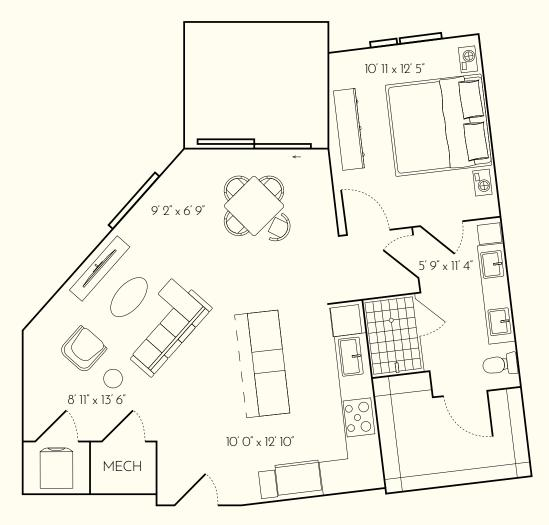
### **FINISH SCHEME**

A B C

**LEVEL** 

1 2 3 4 5

**Unit:** 502











### **RESIDENCE SQFT**

921 SQFT

### **EXTERIOR SQFT**

75 SQFT

### **FINISH SCHEME**

A B C

### **LEVEL**

1 2 3 4 5

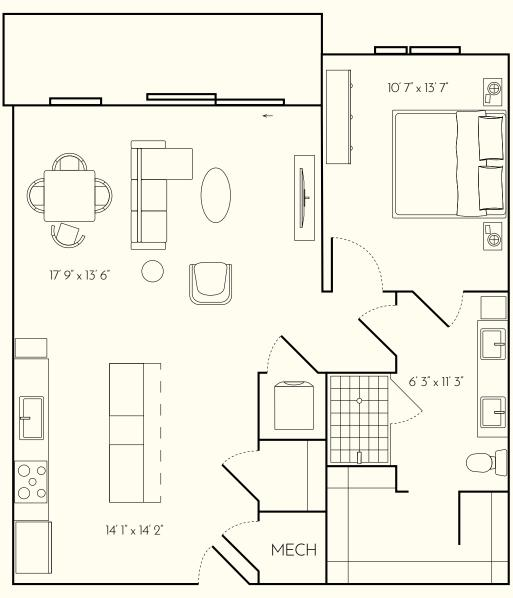
### Units:

201

302

402

402 504











### **RESIDENCE SQFT**

974 SQFT

### **EXTERIOR SQFT**

69 SQFT

### **FINISH SCHEME**

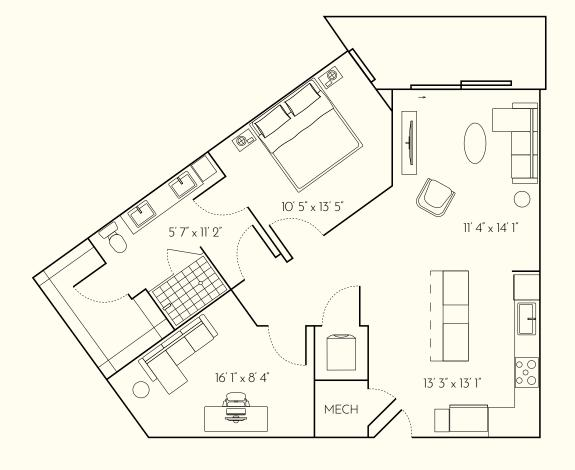
A B C

### **LEVEL**

1 2 3 4 5

### Units:

218 325 425











### **RESIDENCE SQFT**

974 SQFT

### **EXTERIOR SQFT**

90 SQFT

### **FINISH SCHEME**

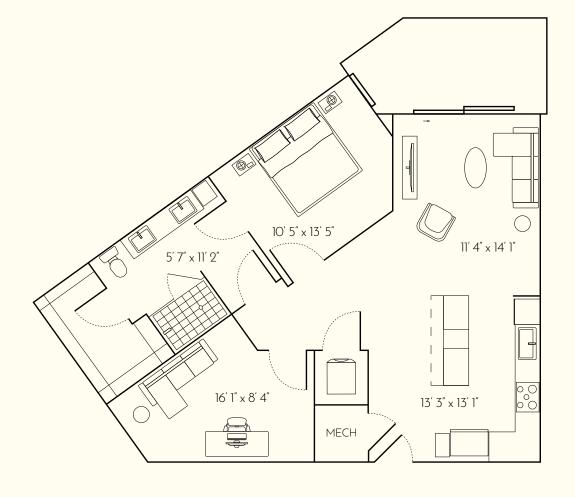
A B C



**LEVEL** 



Unit: 119











### **RESIDENCE SQFT**

1,043 SQFT

### **EXTERIOR SQFT**

40 SQFT

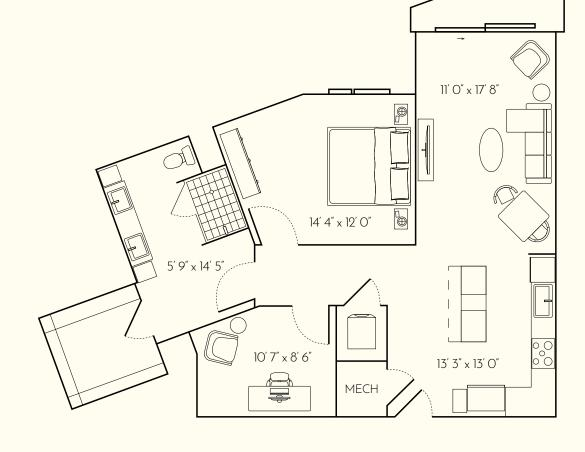
### **FINISH SCHEME**

A B C

### **LEVEL**

1 2 3 4 5

# **Unit:** 112











### **RESIDENCE SQFT**

1,043 SQFT

### **EXTERIOR SQFT**

42 SQFT

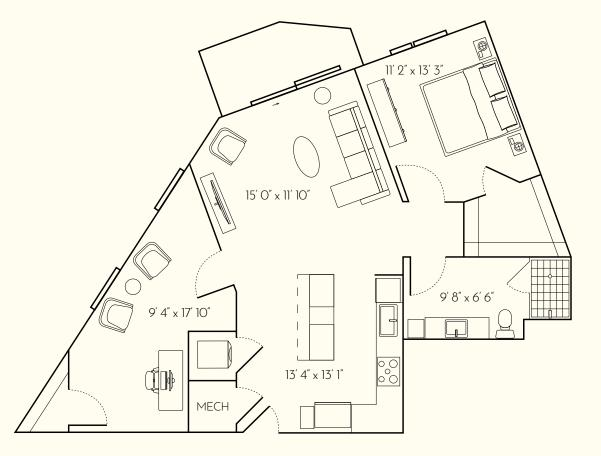
### **FINISH SCHEME**

A B C

**LEVEL** 

1 2 3 4 5

**Unit:** 521









# TWO BED

### RESIDENCE SQFT

1,060 SQFT

### **EXTERIOR SQFT**

48 SQFT

### **FINISH SCHEME**

A B C

### **LEVEL**

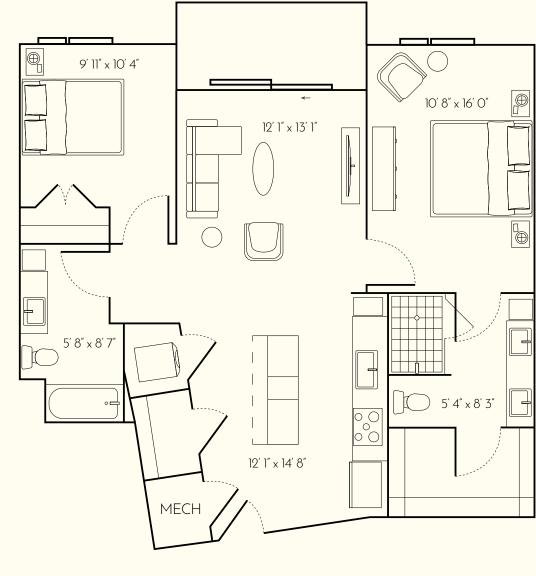
1 2 3 4 5

### Units:

310

410

512











# TWO BED

### **RESIDENCE SQFT**

1,081 SQFT

### **EXTERIOR SQFT**

39 SQFT

### **FINISH SCHEME**

A B C

### **LEVEL**

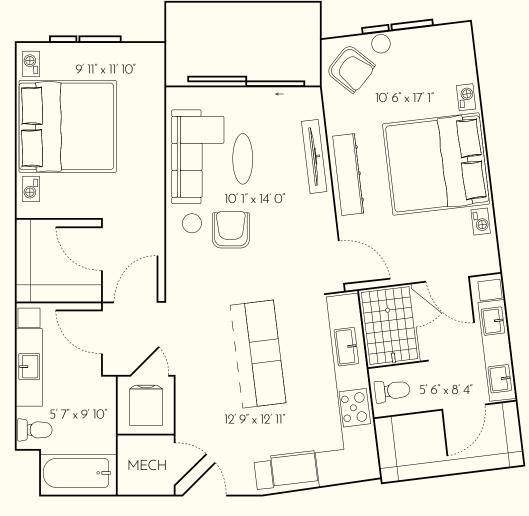
1 2 3 4 5

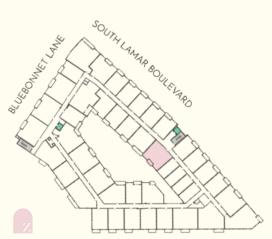
### Units:

237

344

444











# TWO BED

### **RESIDENCE SQFT**

1,136 SQFT

### **EXTERIOR SQFT**

47 SQFT

### **FINISH SCHEME**

A B C

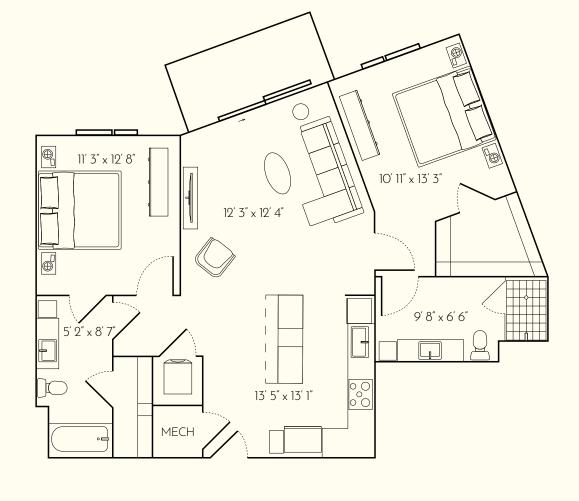
### **LEVEL**

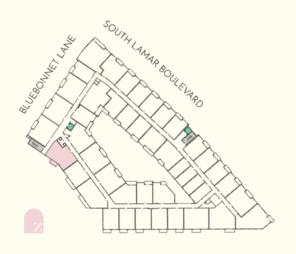
1 2 3 4 5

### Units:

212319

419











### **RESIDENCE SQFT**

1,172 SQFT

### **EXTERIOR SQFT**

55 SQFT

### **FINISH SCHEME**

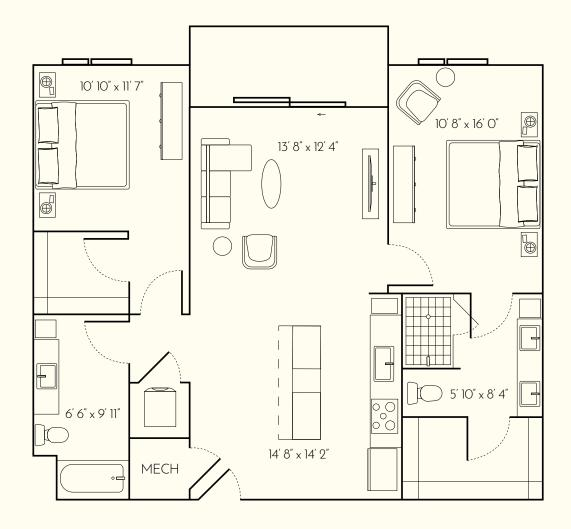
A B C

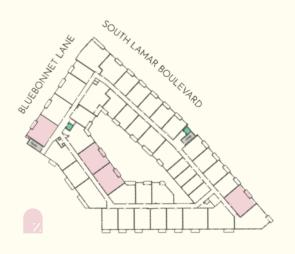
### **LEVEL**

1 2 3 4 5

#### Units:

210	322
212	335
213	417
215	420
228	422
317	435
320	510











### **RESIDENCE SQFT**

1,172 SQFT

#### **EXTERIOR SQFT**

164 SQFT

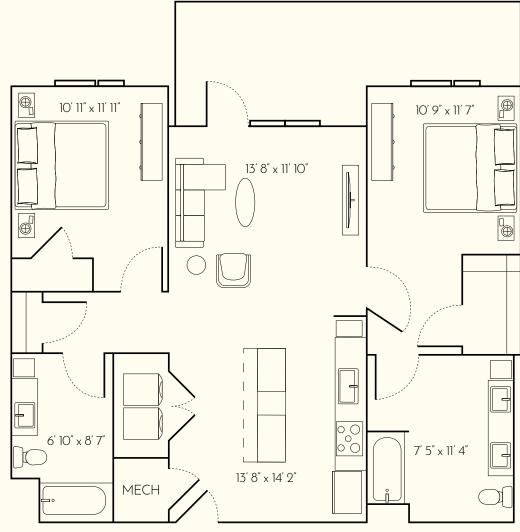
### FINISH SCHEME

A B C

### **LEVEL**

1 2 3 4 5

**Unit:** 116









### **RESIDENCE SQFT**

1,169 SQFT

### **EXTERIOR SQFT**

69 SQFT

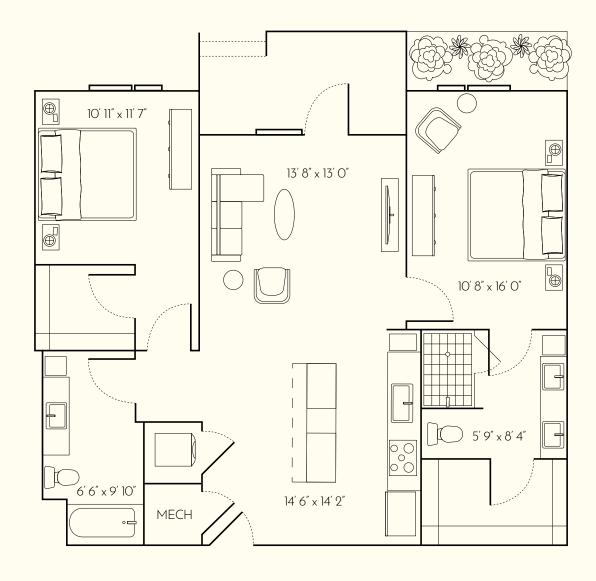
### FINISH SCHEME

A B C

### **LEVEL**

1 2 3 4 5

**Unit:** 109











### **RESIDENCE SQFT**

1,167 SQFT

#### **EXTERIOR SQFT**

75 SQFT

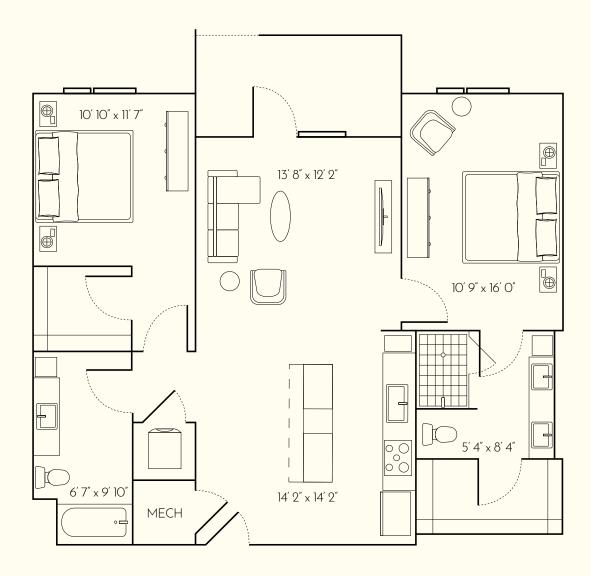
### FINISH SCHEME

A B C

### **LEVEL**

1 2 3 4 5

Unit:











### **RESIDENCE SQFT**

1,136 SQFT

### **EXTERIOR SQFT**

76 SQFT

### FINISH SCHEME

A B C

### **LEVEL**

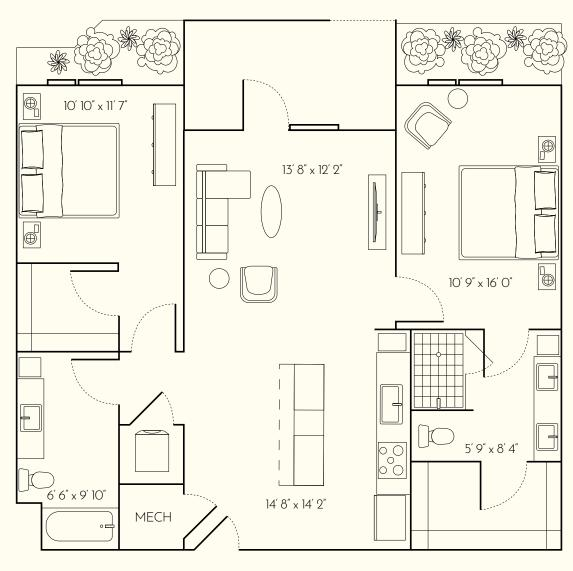
1 2 3 4 5

### Units:

212

319

419











### **RESIDENCE SQFT**

1,169 SQFT

#### **EXTERIOR SQFT**

55 SQFT

### FINISH SCHEME

A B C

### **LEVEL**

1 2 3 4 5

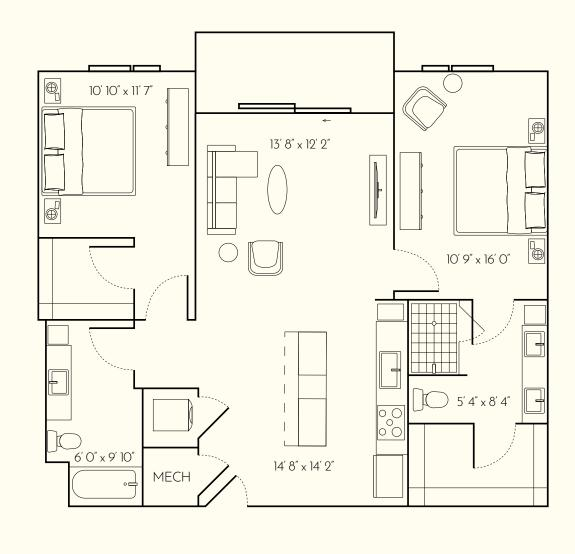
### Units:

207

314

414

516









### **RESIDENCE SQFT**

1,167 SQFT

#### **EXTERIOR SQFT**

54 SQFT

### FINISH SCHEME

A B C

### **LEVEL**

1 2 3 4 5

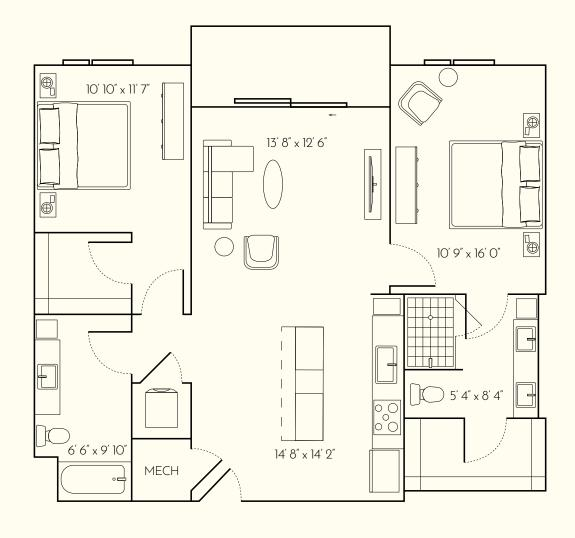
#### Units:

209

316

416

518











**RESIDENCE SQFT** 

1,172 SQFT

**EXTERIOR SQFT** 

167 SQFT

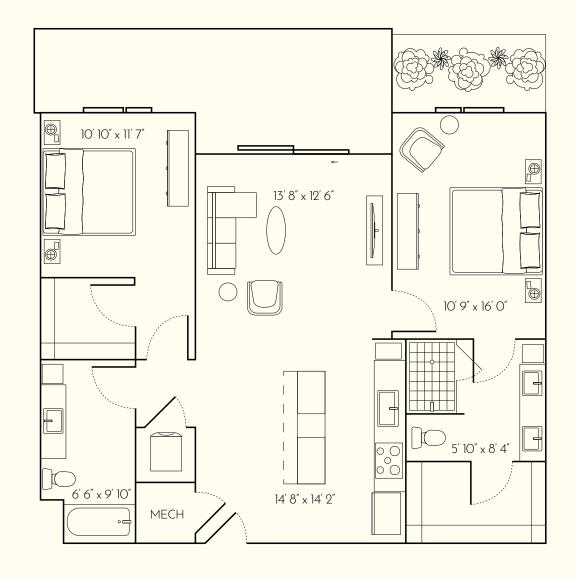
FINISH SCHEME

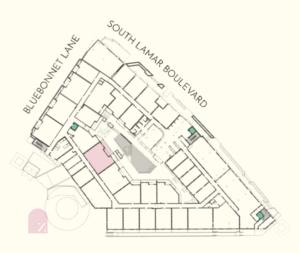
A B C

**LEVEL** 

1 2 3 4 5

**Unit:** 









#### **RESIDENCE SQFT**

1,167 SQFT

#### **EXTERIOR SQFT**

46 SQFT

### **FINISH SCHEME**

ABC

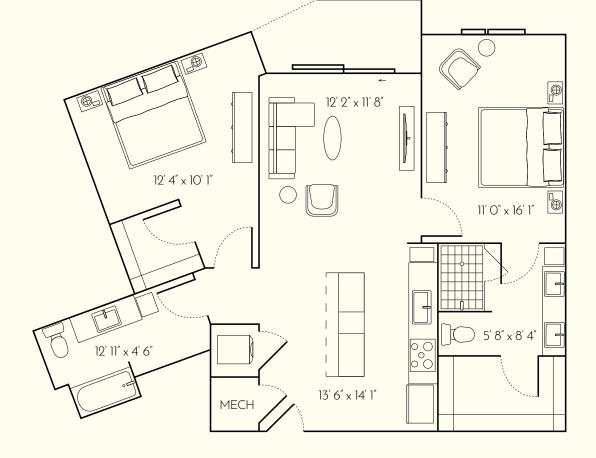
### **LEVEL**

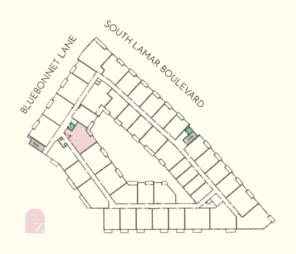
1 2 3 4 5

### Units:

211 318 418

520









### **RESIDENCE SQFT**

1,199 SQFT

#### **EXTERIOR SQFT**

50 SQFT

### **FINISH SCHEME**

A B C

### **LEVEL**

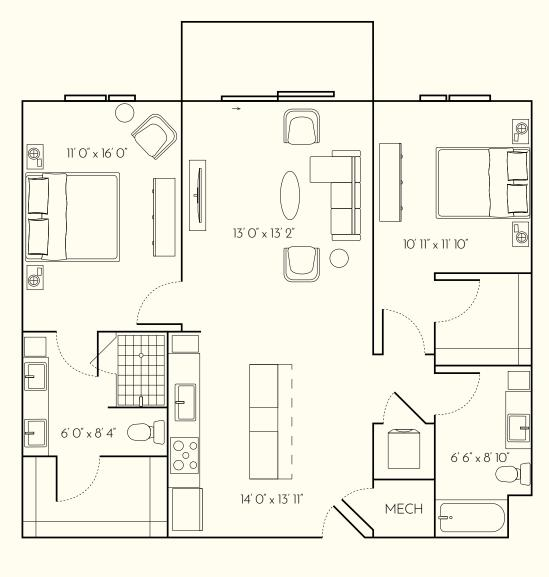
1 2 3 4 5

#### Units:

225

332

432









**RESIDENCE SQFT** 

1,199 SQFT

**EXTERIOR SQFT** 

165 SQFT

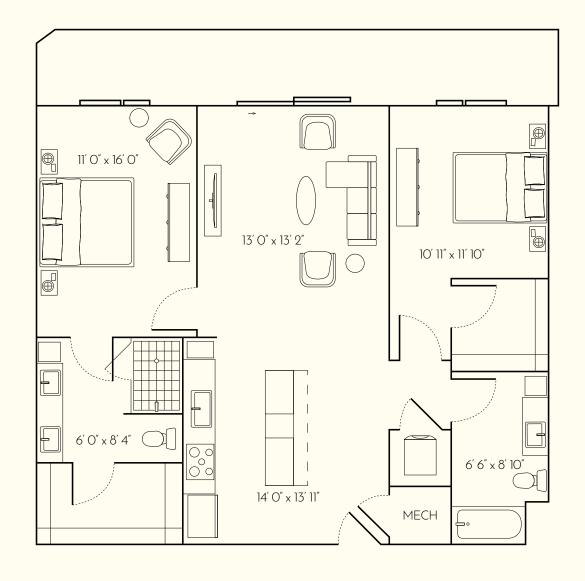
FINISH SCHEME

A B C

**LEVEL** 

1 2 3 4 5

**Unit:** 126











### **RESIDENCE SQFT**

1,228 SQFT

#### **EXTERIOR SQFT**

93 SQFT

### **FINISH SCHEME**

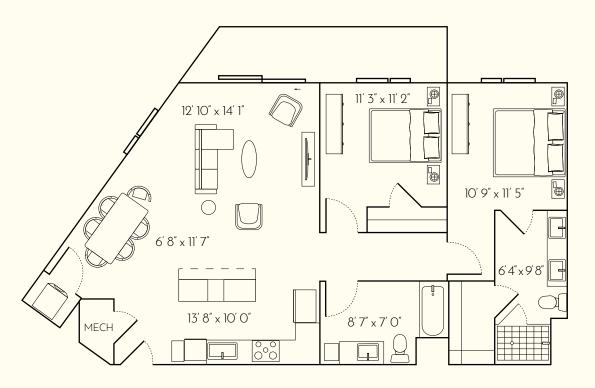
A B C

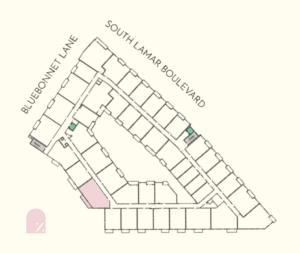
### **LEVEL**

1 2 3 4 5

### **Units:** 323

423









### **RESIDENCE SQFT**

1,228 SQFT

#### **EXTERIOR SQFT**

2 SQFT

### FINISH SCHEME

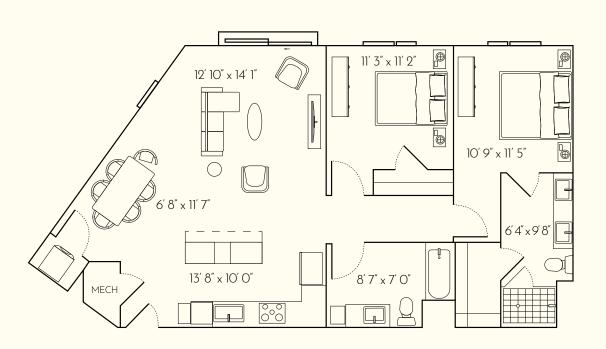
A B C

### **LEVEL**

1 2 3 4 5

### Units:

117 216







# **B8**

### **RESIDENCE SQFT**

1.289 SQFT

#### **EXTERIOR SQFT**

58 SQFT

### **FINISH SCHEME**

A B C

### **LEVEL**

1 2 3 4 5

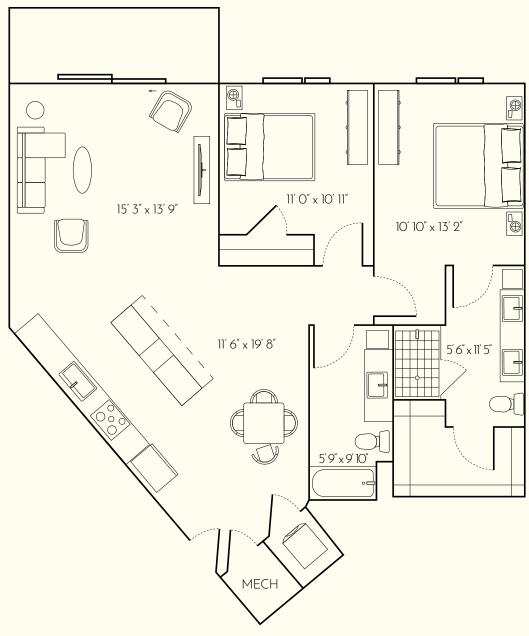
#### Units:

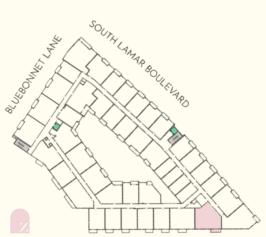
226

333

433

### TWO BED







# **B8.2**

### **RESIDENCE SQFT**

1,289 SQFT

### **EXTERIOR SQFT**

167 SQFT

### **FINISH SCHEME**

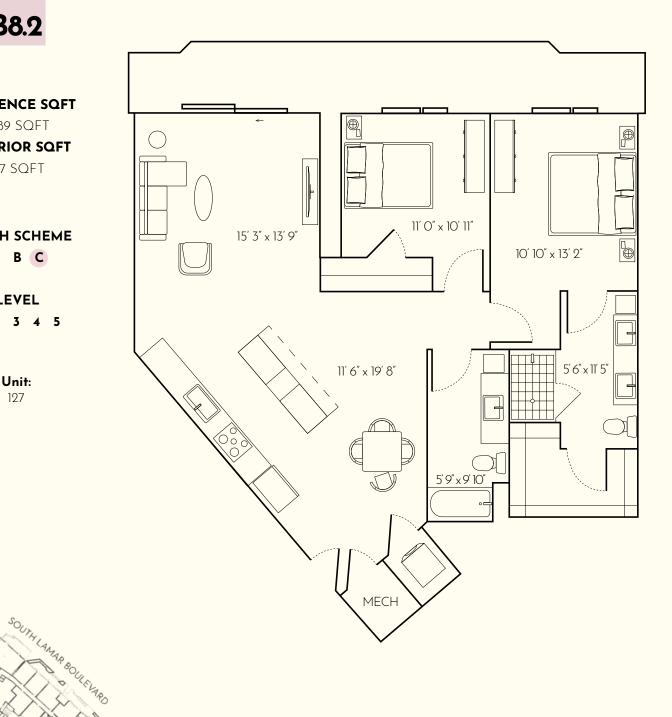
A B C

### **LEVEL**

1 2 3 4 5

Unit: 127

S. LEBOWET LANE











### **RESIDENCE SQFT**

1,310 SQFT

#### **EXTERIOR SQFT**

98 SQFT

### FINISH SCHEME

A B C

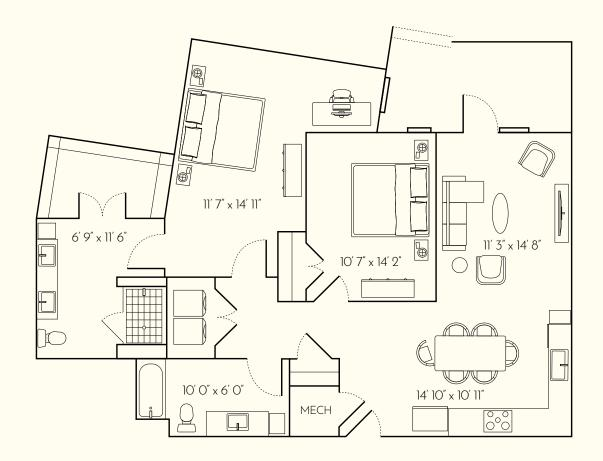
### **LEVEL**

1 2 3 4 5

#### Units:

206 313 413

515











### **RESIDENCE SQFT**

1,310 SQFT

#### **EXTERIOR SQFT**

64 SQFT

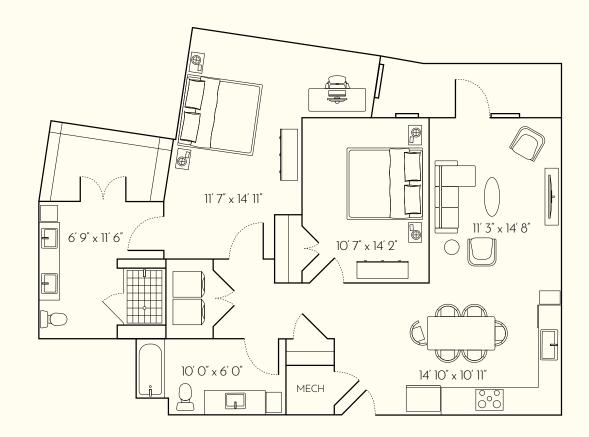
### FINISH SCHEME

A B C

### **LEVEL**

1 2 3 4 5

**Unit:** 108











### **RESIDENCE SQFT**

1,357 SQFT

#### **EXTERIOR SQFT**

92 SQFT

### **FINISH SCHEME**

A B C

### **LEVEL**

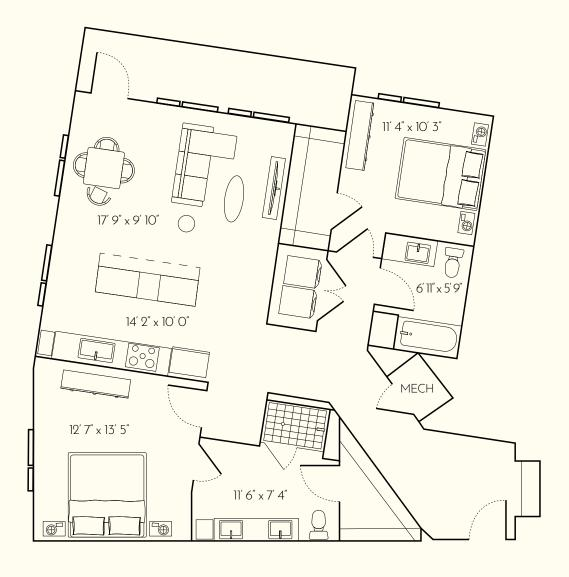
1 2 3 4 5

#### Units:

311

411

513











### **RESIDENCE SQFT**

1,321 SQFT

#### **EXTERIOR SQFT**

45 SQFT

### **FINISH SCHEME**

ABC

### **LEVEL**

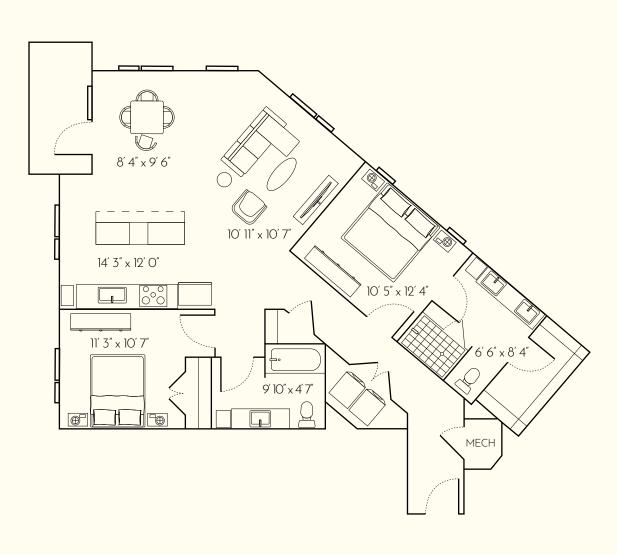
1 2 3 4 5

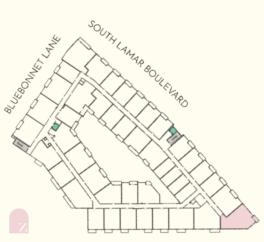
### Units:

227

334

434











# LIVE/WORK

**FINISH SCHEME** 

A B C

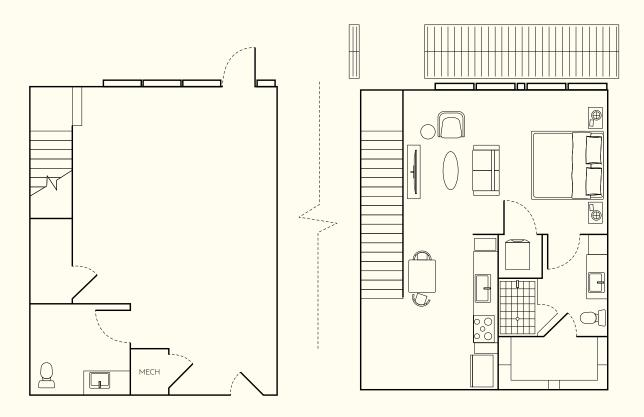
TOTAL SQFT

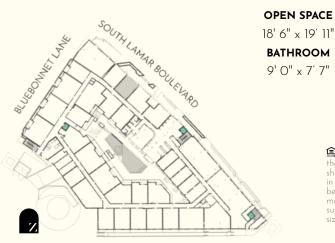
1,428 SQFT

Unit:

**LEVEL** 

1 2 3 4 5





LIVING SPACE

18' 9" x 13' 2"

**BATHROOM** 

5' 9" x 8' 11"



### ANSI





# LIVE/WORK

**FINISH SCHEME** 

A B C

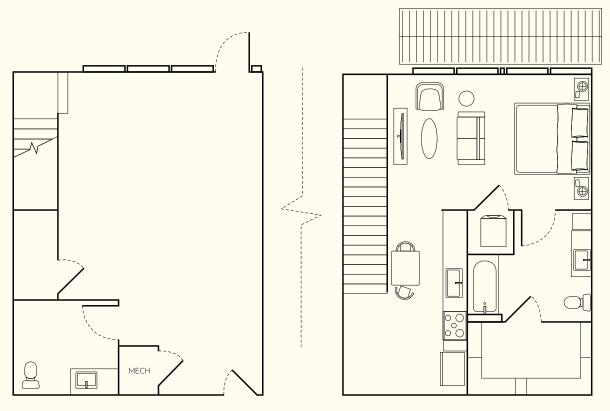
TOTAL SQFT

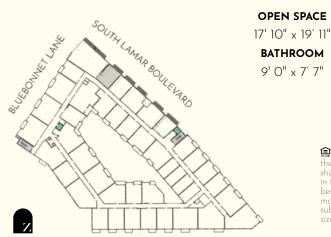
1,378 SQFT

Unit: 106

**LEVEL** 

1 2 3 4 5





LIVING SPACE

17' 10" x 11' 8"

**BATHROOM** 

6' 7" x 9' 4"







# LIVE/WORK

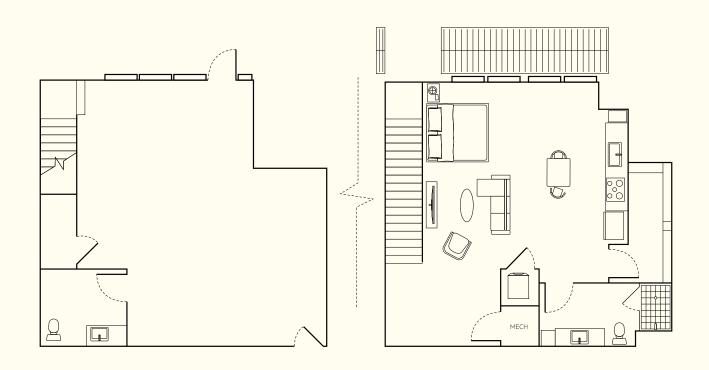
**FINISH SCHEME** 

A B C

TOTAL SQFT 1,792 SQFT Unit:

**LEVEL** 

1 2 3 4 5





**OPEN SPACE** 21' 2" x 17' 6"

BATHROOM

9' 10" x 6' 6"

LIVING SPACE

14' 3" x 20' 2"

**BATHROOM** 

9' 10" x 6' 6"







# LIVE/WORK

**FINISH SCHEME** 

A B C

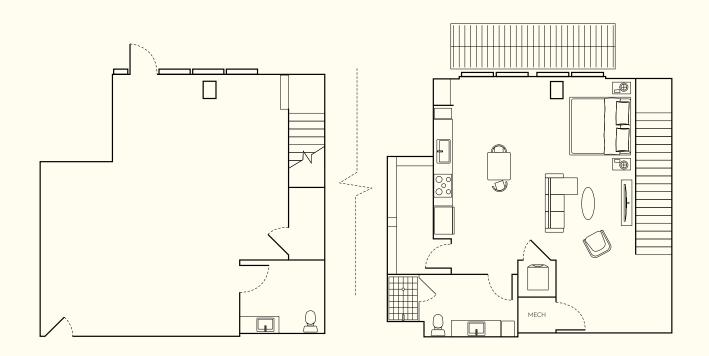
**TOTAL SQFT** 

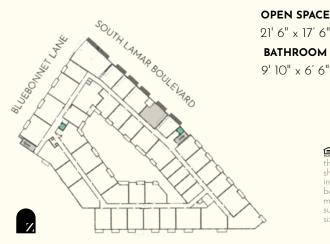
1,851 SQFT

Unit:

**LEVEL** 

1 2 3 4 5





OPEN SPACE LIVING SPACE

14' 3" x 20' 2"

BATHROOM

9' 10" x 6' 6"